» AKF10+

Duct-/Immersion temperature sensor



Datasheet

Subject to technical alteration Issue date: 16.01.2019 • A007



» APPLICATION

Duct/Immersion sensor for measurement of air temperature and other gaseous mediums for HVAC applications (e.g. supply and exhaust ducts). Can be used as an immersion temperature sensor combined with a thermowell pocket.

» Types Available

Duct/Immersion sensor temperature - passive

AKF10+ <sensor> <xxx>.0x

Duct/Immersion sensor temperature – active TRV 0..10 V | TRA 4..20 mA

AKF10+ TRV MultiRange <xxx>.06 AKF10+ TRA MultiRange <xxx>.06

<sensor>: PT100/PT1000/NI1000/NI1000TK5000/LM235Z/NTC.../PTC... other sensors on request

<xxx>: mounting length 50/100/150/200/250/300/450 mm

0x: .06 = Pocket Ø 6 mm/ .04 = Pocket Ø 4 mm

MultiRange: Measuring ranges adjustable at the transducer

» SECURITY ADVICE - CAUTION



The installation and assembly of electrical equipment should only be performed by authorized personnel.

The product should only be used for the intended application. Unauthorised modifications are prohibited! The product must not be used in relation with any equipment that in case of a failure may threaten, directly or indirectly, human health or life or result in danger to human beings, animals or assets. Ensure all power is disconnected before installing. Do not connect to live/operating equipment.

Please comply with

- Local laws, health & safety regulations, technical standards and regulations
- Condition of the device at the time of installation, to ensure safe installation
- This data sheet and installation manual

Page 2 / 5 Issue date: 16.01.2019

» NOTES ON DISPOSAL



As a component of a large-scale fixed installation, Thermokon products are intended to be used permanently as part of a building or a structure at a pre-defined and dedicated location, hence the Waste Electrical and Electronic Act (WEEE) is not applicable. However, most of the products may contain valuable materials that should be recycled and not disposed of as domestic waste. Please note the relevant regulations for local disposal.

» GENERAL REMARKS CONCERNING SENSORS

Especially with regard to passive sensors in 2-wire conductor versions, the wire resistance of the supply wire has to be considered. If necessary the wire resistance has to be compensated by the follow-up electronics. Due to self-heating, the wire current affects the measurement accuracy, so it should not exceed 1 mA.

When using lengthy connection wires (depending on the cross section used) the measuring result might be falsified due to a voltage drop at the common GND-wire (caused by the voltage current and the line resistance). In this case, 2 GND-wires must be wired to the sensor - one for supply voltage and one for the measuring current.

Sensing devices with a transducer should always be operated in the middle of the measuring range to avoid deviations at the measuring end points. The ambient temperature of the transducer electronics should be kept constant. The transducers must be operated at a constant supply voltage (±0,2 V). When switching the supply voltage on/off, onsite power surges must be avoided.

» BUILD-UP OF SELF-HEATING BY ELECTRICAL DISSIPATIVE POWER

Temperature sensors with electronic components always have a dissipative power, which affects the temperature measurement of the ambient air. The dissipation in active temperature sensors shows a linear increase with rising operating voltage. This dissipative power has to be considered when measuring temperature. In case of a fixed operating voltage (± 0.2 V) this is normally done by adding or reducing a constant offset value. As Thermokon transducers work with a variable operating voltage, only one operating voltage can be taken into consideration, for reasons of production engineering. Transducers 0..10 V / 4..20 mA have a standard setting at an operating voltage of 24 V =. That means, that at this voltage, the expected measuring error of the output signal will be the least. For other operating voltages, the offset error will be increased by a changing power loss of the sensor electronics. If a re-calibration should become necessary later directly on the sensor, this can be done by means of a trimming potentiometer on the sensor board.

Remark: Occurring draft leads to a better carrying-off of dissipative power at the sensor. Thus temporally limited fluctuations might occur upon temperature measurement.

» PRODUCT TESTING AND CERTIFICATION



Declaration of conformity

The declaration of conformity of the products can be found on our website https://www.thermokon.de/.

» USE ENCLOSURE WITH UV AND WEATHER RESISTANCE

After some time, outdoor mounted plastics can lose their color and quality. Therefore, all USE housings are made of special white polycarbonate (PC). The light-stable colorants and additives are used to achieve optimum protection of the polymer while maintaining color stability. The titanium dioxide used is specially developed for polycarbonate and offers excellent UV protection through the reflection of the entire light spectrum including the UV component by 340 nm. This effectively counteracts the otherwise occurring photochemical polymer degradation. The colors stay full for a long time without fading. The material is also resistant to cold and frost.

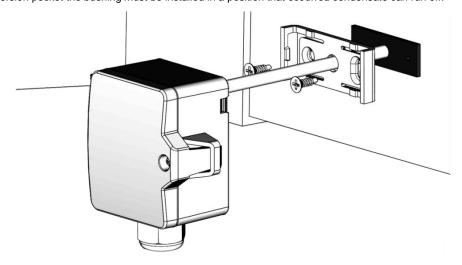
Issue date: 16.01.2019 Page 3 / 5

» TECHNICAL DATA

Measuring values	temperature							
Output voltage	TRV 1x 010 V or 05 V, configurable via jumper, min. load 5 k Ω							
Output ampere	TRA 1x 420 mA, max. load 500 Ω							
Output passive	passive optional, PT100/PT1000/NI1000/NI1000TK5000/LM235Z/NTC/PTC other sensors on request							
Power supply	TRV 1524 V = (±10%) or 24 V	′ ~ (±10%) SELV	TRA 1524 V = (±10%) SELV					
Power consumption	TRV typ. 0,4 W (24 V =) 0,8 VA (24 V ~)		TRA typ. 0,5 W (24 V =)					
Measuring range temp.	passive -50+ 120 +150 +160 °C, depending on used sensor							
Output signal range temp. *Scaling analogue output	TRV TRA default setting: 0+160 °C selectable from 8 temperature ranges -50+50 -20+80 -15+35 -10+120 0+50 0+100 0+160 0+250 °C, adjustable at the transducer							
Operating temperature range * Max. permissible operating temperature	sensor pocket -50+160 °C optional -80+260 °C	electronic – TRV TRA -35+70 °C	electronic – passive -35+90 °C	mounting clip base -35+90 °C				
Accuracy temperature	TRV TRA ±0,5 K (typ. at 21 °C within default measuring range)		passive typ. ±0,3 K (typ. at 21 °C), depending on used sensor					
Sensor	passive 2-wire (default), 3-wire or 4-wire							
Enclosure	enclosure USE-S, PC, pure white, UV resistant							
Protection	IP65 according to EN 60529, SI-Protection							
Cable entry	Flextherm M16, for wire Ø=37 mm, removable							
Connection electrical	removable plug-in terminal, max. 2,5 mm²							
Pocket	stainless steel V4A, Ø=6 mm, optional Ø=4 mm , mounting length: 50 100 150 200 250 300 450 mm							
Ambient condition	max. 85% rH short term condensation							
Mounting	with duct temperature of +90120 °C mounting flange MF6 flexible, at +120260 °C mounting flange MF6 (brass) is recommended							

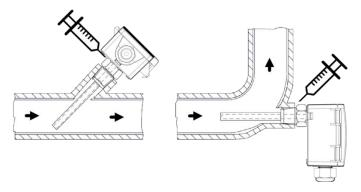
» MOUNTING ADVICES

The sensor can be mounted on the ventilation duct by means of the mounting clip. For risk of condensate permeation in the sensor tube respectively in the immersion pocket the bushing must be installed in a position that occurred condensate can run off.



Page 4 / 5 Issue date: 16.01.2019

Mounting with immersion pocket or compression fitting for usage in liquid media. Use contact fluid for better heat transfer between sensor and measuring medium.



» CONNECTION PLAN AND CONFIGURATION

The adjustment of the measuring ranges is made by changing the jumpers in a de-energized state. The output value of the new measuring range is available after 2 seconds. Jumper 2 has no function for type TRA.



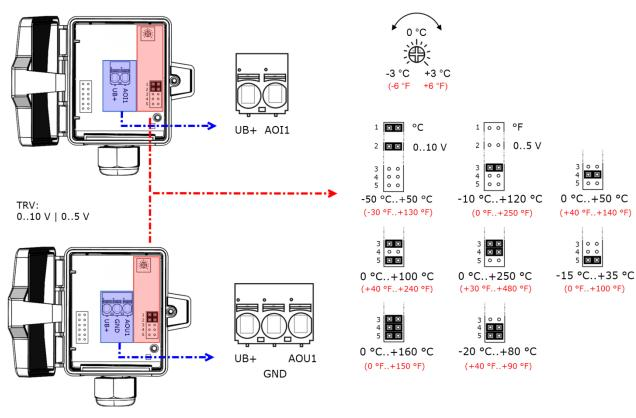
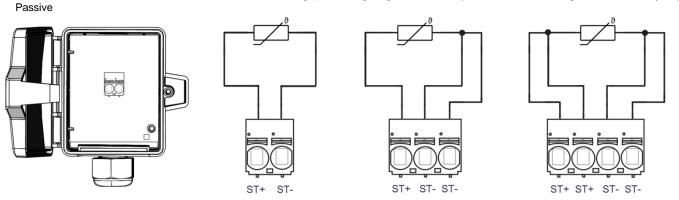
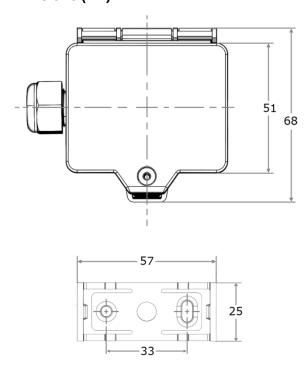


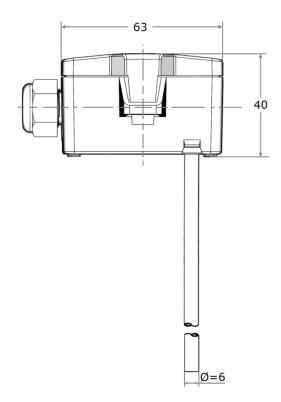
fig. (Measuring range and offset adjustment, default settings: 0 °C..+160 °C | 0 K)



Issue date: 16.01.2019 Page 5/5

» DIMENSIONS (MM)





Pocket Ø=4 mm optional

» ACCESSORIES (INCLUDED IN DELIVERY)

Mounting kit AKF10+ Item No. 637978

• Cover screw + screw cover • 2 Screws • mounting clip + self-adhesive seal

» ACCESSORIES (OPTIONAL)

VA-Compression fitting type KL6VA (suitable for 6 mm) VA-Compression fitting type KL4VA (suitable for 4 mm) Mounting base enclosure USE pure white Mounting flange MF6 flexible (suitable for \emptyset =4 | 6 | 7 mm) Mounting flange MF6, brass (suitable for \emptyset =6 mm) Mounting flange MF4, brass (suitable for \emptyset =4 mm) Syringe thermal contact fluid

Item No. 103213 Item No. 103206 Item No. 667722 Item No. 399098 Item No. 003407 Item No. 102438 Item No. 102308

M16 Sealing inserts cable entry (packaging unit 10 pcs.)

for wire with Ø	8 mm		
Item No	641340		

Thermowell pockets stainless steel / brass for sensors with pocket Ø=6 mm

length	50 mm	100 mm	150 mm	200 mm	250 mm	300 mm	450 mm
THMSDS	610995	611008	611015	611022	611763	611039	611046
THVADS	611152	611817	611824	611848	611862	611879	611893

MS-thermowell pocket (brass, suitable up to 16 bar) type THMSDS <xx>.

VA-thermowell pocket (stainless steel, suitable up to 40 bar) type THVADS <xx>.